TENTH EDITION

ENVIRONMENT

HASSENZAHL • HAGER • GIFT • BERG • RAVEN



Environment

Tenth Edition

DAVID M. HASSENZAHL

California State University, Chico

MARY CATHERINE HAGER

NANCY Y. GIFT Berea College

LINDA R. BERG

former affiliations: University of Maryland, College Park St. Petersburg College

> **PETER H. RAVEN** Missouri Botanical Garden

> > WILEY

VICE PRESIDENT AND DIRECTOR: SCIENCE SENIOR EDITOR PROJECT MANAGER DEVELOPMENT EDITOR DEVELOPMENT EDITOR SENIOR PRODUCT DESIGNER MARKET DEVELOPMENT MANAGER EDITORIAL ASSISTANT EDITORIAL ASSISTANT MARKETING ASSISTANT TEXT AND COVER DESIGNER SENIOR PRODUCTION EDITOR SENIOR DESIGNER SENIOR PHOTO EDITOR COVER PHOTOGRAPHY Petra Recter Alan Halfen Jennifer Yee Melissa Edwards Whelan Lauren Elfers Linda Muriello Kristy Ruff MaryAlice Skidmore Alden Farrar Maggie Joest Tom Nery Nicole Repasky Tom Nery MaryAnn Price © Jesus Keller/Shutterstock

This book was typeset in 10/12 Stix at SPi-Global and printed and bound by Quad Graphics/Versailles. The cover was printed by Quad Graphics/Versailles.

Founded in 1807, John Wiley & Sons. Inc. has been a valued source of knowledge and understanding for more than 200 years, helping people around the world meet their needs and fulfill their aspirations. Our company is built on a foundation of principles that include responsibility to the communities we serve and where we live and work. In 2008, we launched a Corporate Citizenship Initiative, a global effort to address the environmental, social, economic, and ethical challenges we face in our business. Among the issues we are addressing are carbon impact, paper specifications and procurement, ethical conduct within our business and among our vendors, and community and charitable support. For more information, please visit our website: www.wiley.com/go/citizenship.

This book is printed on acid-free paper. ∞

Copyright © 2018, 2015, 2012, 2010, 2008, 2006, 2004 by John Wiley & Sons, Inc. All rights reserved. No part of this publication may be reproduced, stored in a retrieval system or transmitted in any form or by any means, electronic, mechanical, photocopying recording, scanning or otherwise, except as permitted under Sections 107 or 108 of the 1976 United States Copyright Act, without either the prior written permission of the Publisher or authorization through payment of the appropriate per-copy fee to the Copyright Clearance Center, 222 Rosewood Drive, Danvers, MA 01923, (978) 750-8400, fax (978) 646-8600. Requests to the Publisher for permission should be addressed to the Permissions Department, John Wiley & Sons, Inc., 111 River Street, Hobken, NJ 07030-5774, (201) 748-6011, fax (201) 748-6008.

Evaluation copies are provided to qualified academics and professionals for review purposes only, for use in their courses during the next academic year. These copies are licensed and may not be sold or transferred to a third party. Upon completion of the review period, please return the evaluation copy to Wiley. Return instructions and a free of charge return shipping label are available at www.wiley.com/go/returnlabel. If you have chosen to adopt this textbook for use in your course, please accept this book as your complimentary desk copy. Outside of the United States, please contact your local representative.

ePUB ISBN 13 978-1119-39341-2

Printed in the United States of America.

Library of Congress Cataloging-in-Publication Data

Names: Hassenzahl, David M., author.

- Title: Environment/by David M. Hassenzahl, California State University at Chico, Mary Catherine Hager, Nancy Y. Gift, Berea College, Peter H. Raven, Missouri Botanical Garden, Linda R. Berg, former affiliations: University of Maryland, College Park, St. Petersburg College.
- Description: Tenth edition. | Hoboken, New Jersey: Wiley, [2017] | Includes index. |
- Identifiers: LCCN 2017041068 (print) | LCCN 2017046185 (ebook) | ISBN 9781119393207 (pdf) | ISBN 9781119393412 (epub) | ISBN 9781119393481 (Paper: acid-free paper) | ISBN 9781119393542 (Eval)
- Subjects: LCSH: Environmental education. | Environmental policy. | Conservation of natural resources.
- Classification: LCC GE70 (ebook) | LCC GE70.R38 2017 (print) | DDC 333.7071-dc23
- LC record available at https://lccn.loc.gov/2017041068

The inside back cover will contain printing identification and country of origin if omitted from this page. In addition, if the ISBN on the back cover differs from the ISBN on this page, the one on the back cover is correct.

$10 \quad 9 \quad 8 \quad 7 \quad 6 \quad 5 \quad 4 \quad 3 \quad 2 \quad 1$

TEXT CREDITS: Chapter 2: excerpt from the "Wilderness Essay," a letter written by Wallace Stegner to David Pesonen of the U. of California's Wildland Research Center; quote from Bill McKibben from keynote delivered at first meeting of the Association for the Advancement of Sustainability in Higher Education, May 2006; list of 8 principles of deep ecology: Naess, A. and D. Rothenberg. *Ecology, Community and Lifestyle.* Cambridge, UK: Cambridge University Press (2001); Chapter 13: Parts of Drinking Water Problems from World Health Organization *World Health Report 2008*; Chapter 19: Quote by Ulf Merbold: From Ulf Merbold of the German Aerospace Liaison. Reprinted by permission; Chapter 24: Quote from Bruntland Report: *Our Common Future.* World Commission on Environment and Development. Cary, NC: Oxford University Press (1987). Reprinted by permission of Oxford University; Quote from Kai N. Lee: *Compass and Gyroscope: Integrating Science and Politics for the Environment.* Washington, D.C.: Island Press (1993); 5 recommendations around which the chapter is organized: Brown, L. *Plan B 2.0: Rescuing a Planet under Stress and a Civilization in Trouble.* New York: W.W. Norton (2006); Quote in Environmental Connections on Reforestation in Kenya: by Ole Danbolt Mjoes, the Nobel Committee Chair.

About the Authors



DR. DAVID M. HASSENZAHL,

dean of the College of Natural Sciences at the California State University, Chico, is an internationally recognized scholar of sustainability and risk analysis. His leadership, research, teaching, and outreach efforts focus on incorporating scientific

information and expertise into public decisions, with particular emphasis on the management, interpretation, and communication of uncertainty. He has dedicated the last three decades to addressing subjects as diverse as climate change, energy, toxic chemicals, nuclear materials, and public health; has presented on these topics on four continents; and has supported decision making in public, private, and not-for-profit contexts.

Previously, Dr. Hassenzahl served as founding dean of the Falk School of Sustainability at Chatham University, and Chair of the Department of Environmental Studies at the University of Nevada, Las Vegas. Dr. Hassenzahl holds a B.A. in environmental science and paleontology from the University of California at Berkeley and a Ph.D. in science, technology, and environmental policy from Princeton University.

A Senior Fellow of the National Council for Science and the Environment, Dr. Hassenzahl's work has been supported by the National Science Foundation and the National Aeronautics and Space Administration. He has received the Society for Risk Analysis Outstanding Educator Award and the UNLV Foundation Distinguished Teaching Award.



MARY CATHERINE HAGER is a professional science writer and editor specializing in life and earth sciences. She received a double-major B.A. in environmental science and biology from the University of Virginia and an M.S. in zoology from the University of Georgia. Ms. Hager worked

as an editor for an environmental consulting firm and as a senior editor for a scientific reference publisher. For more than 20 years, she has written and edited for environmental science, biology, and ecology textbooks primarily targeting college audiences. Additionally, she has published articles in environmental trade magazines and edited federal and state assessments of wetlands conservation issues. Her writing and editing pursuits are a natural outcome of her scientific training and curiosity, coupled with her commitment to effective communication.



NANCY Y. GIFT, Compton Chair of Sustainability at Berea College, in Berea, Kentucky, enjoys teaching in a wide range of sustainability-related courses. She has taught women nature writers, first-year writing, grant writing, ecology, weed science, sustainable agriculture, history of African-American farmers, and mathematics for the environment; she continually teaches introductory sustainability and environmental science. She has written two books for the public on the role of weeds in healthy lawns, and she is an associate editor for *Agronomy Journal*. She holds a B.A. in biology from Harvard University, an M.S. in crop and soil science from the University of Kentucky, and a Ph.D. in crop science from Cornell University.

Dr. Gift currently works with faculty across a variety of disciplines to encourage the infusion of sustainability in a wide range of fields. She currently serves as the chair of the division of Resources, Technology, and Commerce, which includes the departments of business and economics, computer science, agriculture and natural resources, sustainability, and technology and applied design. Previously, she served as acting director of the Rachel Carson Institute at Chatham University, and taught environmental biology at the University of Chicago.



LINDA R. BERG is an award-winning teacher and textbook author. She received her Ph.D. from the University of Maryland, College Park, after completing her B.S. and M.S. at the same institution. Her recent interests involve the Florida Everglades and conservation biology.

Dr. Berg formerly taught at the University of Maryland, College Park, for almost two decades, followed by St. Petersburg College in Florida for one decade. She taught introductory courses in environmental science, biology, and botany to thousands of students and received numerous teaching and service awards. Dr. Berg is also the recipient of many national and regional awards, including the National Science Teachers Association Award for Innovations in College Science Teaching, the Nation's Capital Area Disabled Student Services Award, and the Washington Academy of Sciences Award in University Science Teaching.

During her career as a professional science writer, Dr. Berg has authored or co-authored several leading college science textbooks. Her writing reflects her teaching style and love of science.



PETER H. RAVEN, one of the world's leading botanists, has dedicated nearly five decades to conservation and biodiversity as president (now emeritus) of the Missouri Botanical Garden and professor of Botany at Washington University in St. Louis, where he has cultivated a world-

class institution of horticultural display, education, and research. Described by *Time* magazine as a "Hero for the Planet," Dr. Raven champions research around the world to preserve endangered species and is a leading advocate for conservation and a sustainable environment.

Dr. Raven is a trustee of the National Geographic Society and is a past president of the American Association for

the Advancement of Science. He is the recipient of numerous prizes and awards, including the prestigious National Medal of Science in 2001, the highest award for scientific accomplishments in this country; Japan's International Prize for Biology; the Environmental Prize of the Institut de la Vie; the Volvo Environment Prize; the Tyler Prize for Environmental Achievement; and the Sasakawa Environment Prize. He also has held Guggenheim and MacArthur fellowships.

Dr. Raven received his Ph.D. from the University of California, Los Angeles, after completing his undergraduate work at the University of California, Berkeley.

The environmental challenges that today's students will face throughout their lives are characterized by a seeming paradox: They are both increasingly global and increasingly local. Threats to local food production include global climate change. An energy resource can endanger a rare species when it is extracted and global public health after it is used, as when mercury from coal burning reaches the ocean. Improving the conditions of our environment requires that we understand how the choices we make impact air, water, soil, and organisms, as well as their interrelationships. Science is the most appropriate and effective approach to gaining that understanding. It is therefore critical that students learn about the science behind energy, climate change, and other environmental issues that affect them, not only because they will make decisions about energy and climate change but also because they will experience the repercussions if these problems are not dealt with effectively.

The overarching concept of environmental sustainability has never been more important to the field of environmental science than it is today. Sustainability, a central theme of *Environment*, is integrated throughout the text. Yet the more we learn about the environment, the more we realize that interactions among different components of the environment are many and complex. Therefore, a second important theme of *Environment* is environmental systems. Understanding how change to one component affects other processes, places, and organisms is essential to managing existing problems, avoiding future problems, and improving the world in which we live.

From the opening pages, we acquaint students with current environmental issues—issues that have many dimensions and that defy easy solutions. We begin by examining the scientific, historical, ethical, governmental, and economic underpinnings of environmental science. This provides a conceptual foundation for students that they can then bring to bear on the rest of the material in the book. We next explore the basic ecological principles that govern the natural world and consider the many ways in which humans affect the environment. Later chapters examine in detail the effects of human activities, including overpopulation, energy production and consumption, depletion of natural resources, and pollution. Throughout *Environment*, 10th Edition, we relate the topics of a given chapter to food, energy, sustainability, and climate change, which further reinforces the interactions of environmental systems.

While we avoid unwarranted optimism when presenting these problems, we do not see value in the gloomy predictions of disaster so commonly presented by the media. Instead, we encourage students to take active, positive roles to understand and address the environmental challenges of today and tomorrow.

Hassenzahl, Hager, Gift, Berg, and Raven's *Environment*, 10th Edition, is intended as an introductory text for undergraduate students, both science and nonscience majors. Although relevant to all students, *Environment*, 10th Edition, is particularly appropriate for those majoring in education, journalism, government and politics, and business, as well as the traditional sciences. We assume that our students have little prior knowledge of environmental science. Important ecological concepts and processes are presented in a straightforward, unambiguous manner.

All of the chapters have been painstakingly researched, and extraordinary efforts have been made to obtain the most recent data available. Both instructors and students will benefit from the book's currency because environmental issues and trends are continually changing.

Environment, 10th Edition, integrates important information from many different fields, such as biology, geography, chemistry, geology, physics, economics, sociology, natural resources management, law, and politics. Because environmental science is an interdisciplinary field, this book is appropriate for use in environmental science courses offered by a variety of departments, including (but not limited to) biology, geology, geography, and agriculture.

In this 10th Edition, the *Environment* author team continues and expands the original mission of the book: rigorous, thorough, timely, and accessible treatment of the diverse environmental issues we face now and will face in the future. Building on foundational work by Peter Raven and Linda Berg, the book now brings together David Hassenzahl's experience with climate change, energy, policy, sustainability, and risk analysis; Mary Catherine Hager's expertise in ecosystems, population biology, and water ecology; and Nancy Y. Gift's background in food systems, ecology, and environmental justice. Together, these authors present the complex systems that make up our environment in a clear and compelling fashion.

This new edition includes an amplified focus on increasingly evident and impactful changes in the global climate system. The climate change chapter is updated to include the most recent data and a clearer explanation of the drivers of climate change. Throughout the book, we continue to emphasize that the changing climate impacts many systems, from coral reefs to agriculture to international shipping.

Also in this edition we have expanded our efforts to engage students with the book through questions. We ask readers to interpret data, describe relationships, and recall key ideas. We also push them to think beyond what they read to topical applications in their own schools and neighborhoods, as well as to food and energy systems. We expect that this will engage students and deepen their understanding, as well as it will provide instructors with points for class discussions and assignments.

Effective Learning Tools in *Environment*, 10th Edition

A well-developed pedagogical plan that facilitates student mastery of the material has always been a hallmark of *Environment*. The 10th Edition has continued to refine the **learning tools** to help students engage with the key material and apply it to their daily lives. Pedagogical features in this 10th Edition include:

- Chapter Introductions illustrate certain concepts in the chapter with stories about some of today's most pressing environmental issues.
- Food for Thought features in most chapters challenge students to consider how issues in the chapter relate to some aspect of food systems.
- In Your Own Backyard feature provides a critical thinking question at the beginning of each chapter and connects the broad themes of the text to local issues and resources students can investigate.
- Learning Objectives at the beginning of each section head indicate in behavioral terms what the student must be able to do to demonstrate mastery of the material in the chapter.
- **Review Questions** at the end of each section give students the opportunity to test their comprehension of the learning objectives.
- Environmental Connections features provide additional topical material about relevant environmental issues.
- On Campus features report on recent campus and student efforts to improve the environment.
- Meeting the Challenge boxes profile environmental success stories.
- You Can Make a Difference boxes suggest specific courses of action or lifestyle changes students can make to improve the environment.
- **Tables and Graphs**, with complete data sources cited in the text, summarize and organize important information.
- Marginal Glossaries, located in every chapter, provide handy definitions of the most important terms.
- Case in Point features offer a wide variety of in-depth case studies that address important issues in the field of environmental science.
- **Climate** The climate icon flags all discussions and features strongly related to climate change, including graphs and illustrations. Its prevalence throughout the text illustrates the widespread influence of climate change across environmental science issues.
- Review of Learning Objectives with Selected Key Terms restates the chapter learning objectives and provides a review of the material presented. Boldfaced selected key terms, including marginal glossary terms, are integrated within each summary, enabling students to study vocabulary words in the context of related concepts.
- Critical Thinking and Review Questions, many new to this edition, encourage critical thinking and highlight important concepts and applications. At least one question in each chapter provides a systems perspective; another question relates climate and energy to the chapter. Visual questions have been added to each chapter.

• **Suggested Reading** lists for each chapter are available online to provide current references for further learning.

Major Changes in the Tenth Edition

A complete list of all changes and updates to the 10th Edition is too long to fit in the Preface, but several of the more important changes to each chapter follow:

- Chapter 1, Introducing Environmental Science and Sustainability, reinforces the importance of quality science to inform environmental decisions by adding emphasis on the nature and role of the peer review process.
- Chapter 2, Environmental Laws, Economics, and Ethics, has a new opener on the effectiveness of air pollution regulation in the Los Angeles area, and expands discussion of environmental justice and indigenous peoples.
- Chapter 3, Ecosystems and Energy, includes an updated discussion of human impacts on net primary productivity and a new Environmental Connections feature on below-ground biomass.
- Chapter 4, Ecosystems and the Physical Environment, features recent examples of deadly and destructive tornadoes and tropical cyclones, and updated values for components of biogeochemical cycles.
- Chapter 5, Ecosystems and Living Organisms, features a section on logistic population growth with emphasis on implications for sustainable yield and pest control.
- Chapter 6, Major Ecosystems of the World, now includes information about how each biome is being affected by climate change.
- Chapter 7, Human Health and Environmental Toxicology, has been reorganized to reflect our current understanding of environmental health.
- Chapter 8, The Human Population, features a new opener exploring the importance of empowering women and girls in achieving sustainable development, the most recent population data (through 2016), a new Case in Point feature on AIDS in Africa, and updated discussions of the incidence of early marriage, the recently developed United Nations Sustainable Development Goals (including a new You Can Make A Difference feature on individual efforts to achieve SDGs), and other pertinent demographic issues.
- Chapter 9, The Urban Environment, includes an emphasis on urban land use and relationship with food production, and an updated example of green campus architecture.
- Chapter 10, Energy Consumption, is updated to the most recent global energy consumption statistics.

- Chapter 11, Fossil Fuels, now reflects the shifts in domestic energy production in the United States and the volatility of oil markets and introduces the Standing Rock Reservation protests against a major new oil pipeline.
- Chapter 12, Renewable Energy and Nuclear Power, features a shorter and clearer description of nuclear power generation and its environmental impacts.
- Chapter 13, Water: A Limited Resource, offers a new opener on access to water in Kenya and an updated discussion of California's drought and water diversion projects. and features current trends in water issues associated with the Colorado River Basin, the High Plains Aquifer, and the Aral Sea. Recent data and examples highlight worldwide availability of clean water, new global water conflicts, and the importance of monitoring outdoor water use in practicing water conservation.
- Chapter 14, Soil Resources, now addresses biodynamic farming, and has increased information about mycorrhizae.
- Chapter 15, Mineral Resources, offers a substantially revised discussion of the environmental impacts associated with minerals, an update to the Environmental Connections feature on conflict minerals, and new data and a graph illustrating the current state of U.S. metals recycling.
- Chapter 16, Biological Resources, includes a new opener on invasive species and expanded coverage of that topic within the chapter, the most recent numbers of known and endangered species, and a substantive update on the threats faced by the world's amphibians.
- Chapter 17, Land Resources, now discusses endangered ecosystems from a global perspective, and focuses in more detail on the effects of climate change on land use.
- Chapter 18, Food Resources, includes a focus on urban agriculture practices, green roofs, a discussion of food insecurity and the relationship of policy to hunger, and a section on Grow Appalachia.
- Chapter 19, Air Pollution, features an update of the chapter introduction on southeast Asian air pollution to 2016, and updated data on U.S. and global air pollution.
- Chapter 20, Global Climate Change, clarifies the nature and drivers of climate change, and covers the Trump administration's decision to back away from global commitments to reduce climate change.
- Chapter 21, Water Pollution, includes updated data throughout and revised discussions of sediment pollution, energy-related water pollution, and water pollution issues faced around the world, including new examples.
- Chapter 22, Pest Management, includes expanded discussion of Roundup, GM crops, Bt, and pest control in kitchen gardens.
- Chapter 23, Solid and Hazardous Wastes, features a heavily revised opener on electronics waste and a new Case in Point exploring waste reduction efforts associated with drinking water on college campuses. Updated data throughout the chapter cover a range of waste management issues, including current statistics on U.S. landfills and composting and a heavily revised discussion of recent trends in U.S. recycling programs.

• Chapter 24, Tomorrow's World, features the recently adopted UN Sustainable Development Goals.

Enhanced eBook

Environment, Tenth Edition, is available in an enhanced eBook format with several key advantages:

- students can work in the eBook offline and online, and eBooks can be used on any computer, tablet or mobile phone. Also, the eBook App is compatible with both Macs and PCs as well as iOS, Android, Kindle Fire, and Chromebook devices.
- the eBook is highly interactive with links to videos, animations, and additional resources to allow for a more engaging reading experience.
- the eBook contains practice questions that allow students to test their knowledge of key concepts, as they read through chapter sections.
- students can customize their eBooks by highlighting or underlining content, and annotating to include their own notes.

For Instructors

- Test Bank, prepared by Keith Summerville, of Drake University, is available on the instructor companion site. Containing approximately 60 multiple-choice and essay test items per chapter, this Test Bank offers assessment of both basic understanding and conceptual applications. The *Environment*, 10th Edition, Test Bank is offered in two formats: RTF files and a Computerized Test Bank through Respondus. The easy-to-use test-generation program fully supports graphics, print tests, student answer sheets, and answer keys. The software's advanced features allow you to create an exam to your exact specifications.
- Instructor's Manual, originally by our co-author David Hassenzahl, with new contributions by Gita Ramsey, of Miami Dade College, is available on the instructor companion site. The Instructor's Manual now provides over 90 creative ideas for in-class activities. Also included are answers to all end-of-chapter and review questions.
- All Line Illustrations and Photos from *Environment*, 10th Edition, in jpeg files and PowerPoint format, are available on the instructor companion site.
- **PowerPoint Presentations** prepared by Maura Bozeman, of Post University, are tailored to the topical coverage and learning objectives of *Environment*, 10th Edition. These presentations are designed to convey key text concepts, illustrated by embedded text art. An effort has been made to reduce the number of words on each slide and increase the use of visuals to illustrate concepts. All are available on the instructor companion site.
- Clicker Questions a bank of questions, prepared by Keith Hench, of Kirkwood Community College, is available for instructors who are using personal response system technology intheir courses.



Also Available

Environmental Science: Active Learning Laboratories and Applied Problem Sets, by Travis

Wagner and Robert Sanford, both of the University of Southern Maine, is designed to introduce environmental science students to the broad, interdisciplinary field of environmental science. It presents specific labs that use natural and social science concepts and encourages a hands-on approach to evaluating the impacts from the environmental/human interface. The laboratory and homework activities are designed to be low cost and to reflect a sustainable approach in both practice and theory. *Environmental Science: Active Learning Laboratories and Applied Problem Sets*, is available as a stand-alone or in a package with *Environment*, 10th Edition. Contact your Wiley representative for more information.

For more Environmental Science Case Studies, visit **customselect.wiley.com** to view the **Environmental Science Regional Case Study Collection** and customize your course materials with a rich collection of local and global examples.

Wiley may provide complementary instructional aids and supplements or supplement packages to those adopters qualified under our adoption policy. Please contact your sales representative for more information.

Acknowledgments

The development and production of *Environment*, 10th Edition, was a process involving interaction and cooperation among the author team and between the authors and many individuals in our home and professional environments. We are keenly aware of the valuable input and support from editors, colleagues, and students. We also owe our families a debt of gratitude for their understanding, support, and encouragement as we struggled through many revisions and deadlines.

The Editorial Environment

Preparing this book has been an enormous undertaking, but working with the outstanding editorial and production staff at John Wiley & Sons has made it an enjoyable task. We thank especially our Sponsoring Editor Jennifer Yee for her support, cheerful accessibility, and effective problem-solving skills. We also think Development Editors Melissa Edwards Whelan for overseeing and coordinating the development of media components, and Lauren Elfers for coordinating the creation of Interactive Graphics.

We are grateful to Senior Marketing Manager Kristy Ruff for her superb marketing and sales efforts. We thank Senior Photo Editor Mary Ann Price for helping us find the wonderful photographs that enhance the text. We appreciate the artistic expertise of Senior Designer Tom Nery for the interior design, and Senior Production Editor Nicole Repasky and Aptara Corp's Project Manager Jackie Henry and Copyeditor Irene Vartanoff for their efforts in maintaining a smooth and timely production process. Thank you to Petra Recter, Vice President and Director, for providing guidance and support to the rest of the team throughout this revision.

Our colleagues and students have provided us with valuable input and have played an important role in shaping *Environment*, 10th Edition. We thank them and ask for additional comments and suggestions from instructors and students who use this text. You can reach us through our editors at John Wiley

& Sons; they will see that we get your comments. Any errors can be corrected in subsequent printings of the book, and more general suggestions can be incorporated into future editions.

The Professional Environment

The success of *Environment*, 10th Edition, is due largely to the quality of the many professors and specialists who have read the manuscript during various stages of its preparation and provided us with valuable suggestions for improving it. In addition, the reviewers of the first nine editions made important contributions that are still part of this book.

Reviewers

Jennifer Cochran-Biederman, Winona State University Scott Brame, Clemson University Linda Rachele Burke, John Jay High School Lu Anne Clark, Lansing Community College Paul Cohen, St. Francis Preparatory School Amy Fassler, Marshfield High School David Friedman, MacArthur High School Nivedita Ganguly, University of Tennessee Chantal Greffer, Colonia High School Michael Griffin, Bedford High School Jeffery Hill, University of North Carolina Wilmington Rodney Johnson, Miami Dade College (Kendall) Sasha Kebo, University of Ottawa Beth Marass, Sanford High School Anne Soos, The Hun School of Princeton Amanda Vrudny, Whitney High School

David Hassenzahl thanks Mikaela Hassenzahl for her thoughtful comments and proofreading.

Brief Contents

PREFACE V

- Introducing Environmental Science and Sustainability 1
- 2 Environmental Laws, Economics, and Ethics 21
- 3 Ecosystems and Energy 41
- 4 Ecosystems and the Physical Environment **57**
- 5 Ecosystems and Living Organisms 85
- 6 Major Ecosystems of the World 113
- 7 Human Health and Environmental Toxicology **140**
- 8 The Human Population 161
- 9 The Urban Environment 179
- 10 Energy Consumption 196
- 11 Fossil Fuels 214
- 12 Renewable Energy and Nuclear Power 234

- 13 Water: A Limited Resource 255
- 14 Soil Resources 280
- 15 Mineral Resources 299
- 16 Biological Resources 318
- 17 Land Resources 341
- 18 Food Resources 362
- **19** Air Pollution **383**
- 20 Global Climate Change 409
- 21 Water Pollution 427
- 22 Pest Management 450
- 23 Solid and Hazardous Wastes 469
- 24 Tomorrow's World 489

APPENDICES **503** GLOSSARY **516** INDEX **I-1**

Contents

Introducing Environmental Science and Sustainability 1

Human Impacts on the Environment 1

Increasing Human Numbers **2** Development, Environment, and Sustainability **3**

Population, Resources, and the Environment 4

Types of Resources 4 Resource Consumption 5 Ecological Footprint 6 The *IPAT* Model 6

Sustainability 8

Sustainability and the Tragedy of the Commons 9 Global Plans for Sustainable Development 9

Environmental Science 10

Earth Systems and Environmental Science 11 Science as a Process 11

Addressing Environmental Problems 15 Addressing Environmental Problems 15 Environmental Science in Practice: Lake Washington 16

2 Environmental Laws, Economics, and Ethics 21

A Brief Environmental History of the United States 21

Protecting Forests 22 Establishing and Protecting National Parks and Monuments 22 Conservation in the Mid-20th Century 23 The Environmental Movement of the Late 20th Century 24

U.S. Environmental Legislation 26 Environmental Policy Since 1970 27

Economics and the Environment 29

Strategies for Pollution Control **31** Critiques of Environmental Economics **32** Natural Resources, the Environment, and National Income Accounts **32**

Environmental Ethics, Values, and Worldviews 34

Environmental Ethics 34 Environmental Worldviews 35 Environmental Justice 36

3 Ecosystems and Energy 41

What Is Ecology? 42

The Energy of Life 44 The First Law of Thermodynamics 45 The Second Law of Thermodynamics **46** Photosynthesis and Cellular Respiration **46 Case in Point** Life Without the Sun **47**

The Flow of Energy through Ecosystems 48

Producers, Consumers, and Decomposers 48 The Path of Energy Flow: Who Eats Whom in Ecosystems 49 Case in Point How Humans Have Affected the Antarctic Food Web 51 Ecological Pyramids 52 Ecosystem Productivity 53 Human Impact on Net Primary Productivity 54

4 Ecosystems and the Physical Environment 57

The Cycling of Materials within Ecosystems 57

The Carbon Cycle58The Nitrogen Cycle60The Phosphorus Cycle61The Sulfur Cycle64The Hydrologic Cycle65

Solar Radiation 66

Temperature Changes with Latitude **67** Temperature Changes with the Seasons **68**

The Atmosphere 68

Layers of the Atmosphere **68** Atmospheric Circulation **69**

The Global Ocean 71

Patterns of Circulation in the Ocean **71** Vertical Mixing of Ocean Water **72** Ocean Interactions with the Atmosphere **73**

Weather and Climate 75

Precipitation Tornadoes Tropical Cyclones **Case in Point** Hurricane Katrina

Internal Planetary Processes 79 Earthquakes 80

Volcanoes **81**

5 Ecosystems and Living Organisms 85

Evolution: How Populations Change Over Time 85

Natural Selection86Modern Synthesis86Evolution of Biological Diversity: The Organizationof Life87

Principles of Population Ecology 89

Population Density How Do Populations Change in Size? Maximum Population Growth Environmental Resistance and Carrying Capacity Factors that Affect Population Size Reproductive Strategies Survivorship Metapopulations

Biological Communities 96

The Ecological Niche 97 Competition 98 Symbiosis 99 Predation 102 Keystone Species 103

Species Richness in a Community 104

Species Richness, Ecosystem Services, and CommunityStability105Case in PointGardens as Ecosystems106

Community Development 106

Primary Succession **107** Secondary Succession **108**

6 Major Ecosystems of the World 113

Earth's Major Biomes 113

Tundra: Cold Boggy Plains of the Far North Boreal Forests: Conifer Forests of the North Temperate Rain Forests: Lush Temperate Forests Temperate Deciduous Forests: Trees That Shed Their Leaves **118** Grasslands: Temperate Seas of Grass Chaparral: Thickets of Evergreen Shrubs and Small Trees **119** Deserts: Arid Life Zones Savanna: Tropical Grasslands Tropical Rain Forests: Lush Equatorial Forests Vertical Zonation: The Distribution of Vegetation on Mountains

Aquatic Ecosystems 124

Freshwater Ecosystems 124 Case in Point The Everglades 128 Estuaries: Where Fresh Water and Salt Water Meet 129 Marine Ecosystems 130

7 Human Health and Environmental Toxicology 140

Human Health 140

Health Issues in Highly Developed Countries141Health Issues in Developing Countries142Emerging and Reemerging Diseases142Influenza Pandemics Past and Future144

Environmental Pollution and Disease 144

Persistence, Bioaccumulation, and Biological Magnification of Environmental Contaminants **145** Endocrine Disrupters **147**

Determining Health Effects of Environmental Pollution 148

Identifying Toxic Substances **149** Children and Chemical Exposure **151**

Decision Making and Uncertainty: Assessment of Risks 152

Risk Information as a Decision Tool **153** Ecological Risk Assessment **156**

Ecological Risk Assessment and Ecotoxicology 157

Case in Point The Ocean and Human Health 158

8 The Human Population 161

The Science of Demography 161

Current and Future Population Numbers **162** Human Migration **163**

Demographics of Countries 163

Demographic Stages 164 Age Structure 166

Population and Quality of Life 168

Case in PointCoping with AIDS in Africa169Population and Chronic Hunger169Economic Effects of Continued Population Growth170

Reducing the Total Fertility Rate 170

Culture and Fertility **171** The Social and Economic Status of Women **171** Family Planning Services **173**

Government Policies, Fertility, and Poverty 173

China and Mexico: Contrasting Population Growth Measures **174** The United Nations Sustainable Development Goals **175**

9 The Urban Environment 179

Population and Urbanization 179

Characteristics of the Urban Population **180** Urbanization Trends **180**

The City as an Ecosystem 183

Long-Term Study of Urban Ecosystems 184 Environmental Problems Associated with Urban Areas 185 Environmental Benefits of Urbanization 187

Urban Land-Use Planning 187

Transportation and Urban Development **188** Suburban Sprawl **189**

Making Cities More Sustainable 190 Case in Point Curitiba, Brazil 192

10 Energy Consumption 196

- Energy Consumption and Policy 196 Energy Consumption 197
- Energy Efficiency and Conservation199Energy Efficiency200Energy Conservation205
- Electricity, Hydrogen, and Energy Storage 205 Electricity 206 Hydrogen and Fuel Cells 206 Energy Storage 208

Energy Policy 210

Four Energy Policy Objectives 210 Climate Energy Policy and Climate Change 211

11 Fossil Fuels 214

Fossil Fuels 215

How Fossil Fuels Formed **215** Fossil Fuels, the Carbon Cycle, and Climate **216**

Coal 216

Coal Reserves 217 Coal Mining 217 Safety Problems Associated with Coal 218 Environmental Impacts of the Mining Process 218 Environmental Impacts of Burning Coal 218 Making Coal a Cleaner Fuel 219 Coal and Carbon Dioxide Emissions 220

Oil and Natural Gas Extraction and Consumption 221

Sources and Uses of Oil and Natural Gas Resources221Oil and Natural Gas Extraction and Consumption223

Environmental Impacts of Oil and Natural Gas 226

Deepwater Horizon Oil Spill 227 Exxon Valdez Oil Spill 228 The Arctic National Wildlife Refuge 229

Synfuels and Other Potential Fossil-Fuel Resources 229 Environmental Impacts of Synfuels 231

12 Renewable Energy and Nuclear Power 234

Direct Solar Energy 234

Heating Buildings and Water 235 Solar Thermal Electricity Generation 237 Photovoltaics 238

Indirect Solar Energy 239 Energy From Biomass 239 Wind Energy240Hydropower242Case in PointThe Three Gorges Dam243Other Uses of Indirect Solar Energy243

Other Renewable Energy Sources 244

Geothermal Energy 244 Tidal Energy 245

Nuclear Energy 246

Pros and Cons of Nuclear Energy 247 Nuclear Power Plant Safety and Radioactive Waste 249 Case in Point Yucca Mountain 251

13 Water: A Limited Resource 255

The Importance of Water 255

Properties of Water **256** The Hydrologic Cycle and Our Supply of Fresh Water **256**

Water Use and Resource Problems 259

Too Much Water 259 Case in Point Flood Control on the Mississippi River 260 Too Little Water 261

Water Problems in the United States and

Canada 262 Surface Water 263 Groundwater 265

Global Water Problems 266

Water and Climate Change267Drinking-Water Problems267Population Growth and Water Problems267Sharing Water Resources Among Countries268

Water Management 271

Providing a Sustainable Water Supply 271

Water Conservation 274

Reducing Agricultural Water Waste274Reducing Industrial Water Waste275Reducing Municipal Water Waste275

14 Soil Resources 280

The Soil System 280

State Factors: Soil-Forming Factors 281 Soil Composition 281 Soil Horizons 283 Soil Organisms 283 Nutrient Cycling 284

Soil Properties and Major Soil Types 285 Soil Acidity 286 Major Soil Groups 286

Environmental Problems Related to Soil 288 Soil Erosion 288 Case in Point The American Dust Bowl 289 Nutrient Mineral Depletion 290 Soil Salinization 291 Desertification 291

Soil Conservation and Regeneration 292

Conservation Tillage 292 Crop Rotation 293 Contour Plowing, Strip Cropping, and Terracing 293 Preserving Soil Fertility 293 Soil Reclamation 294 Agroforestry 295 Soil Conservation Policies in the United States 296

15 Mineral Resources 299

Introduction to Minerals 299

Mineral Distribution and Formation **301** How Minerals are Found, Extracted, and Processed **301**

Environmental Impacts Associated with

Minerals 304

Mining and the Environment Environmental Impacts of Refining Minerals **Case in Point** Copper Basin, Tennessee Restoration of Mining Lands

Minerals: An International Perspective 308

Worldwide Mineral Production and Consumption308Mineral Distribution Versus Consumption309Evaluating Our Mineral Supplies309

Increasing the Supply of Minerals 310

Locating and Mining New Deposits Minerals in Antarctica Minerals from the Ocean Advanced Mining and Processing Technologies

Using Substitution and Conservation to Expand

Mineral Supplies 312 Finding Mineral Substitutes 312 Mineral Conservation 313

16 Biological Resources **318**

Biological Diversity 318

Why We Need Organisms 319

Extinction and Species Endangerment 321

Endangered and Threatened Species **322** Where is Declining Biological Diversity the Greatest Problem? **324** Human Causes of Species Endangerment **325 Case in Point** Disappearing Frogs **329**

Conservation Biology 330

In Situ Conservation: Protecting Habitats 330 Restoring Damaged or Destroyed Habitats 331 Zoos, Aquaria, Botanical Gardens, and Seed Banks 332 Conservation Organizations 334 Conservation Policies and Laws 335

Habitat Conservation Plans **336** International Conservation Policies and Laws **336**

Wildlife Management 336

Management of Migratory Animals 337 Management of Aquatic Organisms 337

17 Land Resources 341

Land Use 341 World Land Use 342 Land Use in the United States 342

Wilderness, Parks, and Wildlife Refuges 344

National Parks **345** Wildlife Refuges **346**

Forests 346

Forest Management Deforestation Forest Trends in the United States **Case in Point** Tongass National Forest Trends in Tropical Forests Boreal Forests and Deforestation

Rangelands and Agricultural Lands 353

Rangeland Degradation and Desertification354Rangeland Trends in the United States355Agricultural Lands355

Wetlands and Coastal Areas 356 Coastlines 357

Conservation of Land Resources 359

18 Food Resources 362

World Food Security 362

Famines **363** Maintaining Grain Stocks Economics, Politics, and Food Security Poverty and Food

Food Production 365

Sources of Food **365** The Main Types of Agriculture **366**

Challenges of Producing More Crops and Livestock 368

The Effect of Domestication on Genetic Diversity The Global Decline in Domesticated Plant and Animal Varieties **Case in Point** Grow Appalachia Supplements for Livestock

Genetic Modification **371**

The Environmental Impacts of Agriculture 374

Solutions to Agricultural Problems 375

Fisheries of the World 377

Problems and Challenges for the Fishing Industry **377** Aquaculture: Fish Farming **379**

19 Air Pollution 383

Types and Sources of Air Pollution 383

Major Classes of Air Pollutants Sources of Outdoor Air Pollution Urban Air Pollution **Case in Point** Efforts to Reduce Ozone in Southern California

Effects of Air Pollution 389

Air Pollution and Human Health 390

Controlling Air Pollution in the United

States 391 Controlling Air Pollutants 391 The Clean Air Act 393

Ozone Depletion in the Stratosphere 394

Stratospheric Ozone Thinning**395**The Effects of Ozone Depletion**396**Facilitating the Recovery of the Ozone Layer**396**

Acid Deposition 397

How Acid Deposition Develops**397**The Effects of Acid Deposition**398**Managing Acid Deposition**400**

Air Pollution around the World 401

Air Pollution in Developing Countries**401**Case in PointAir Pollution in Beijing, New Delhi,and Mexico City**401**Long-Distance Transport of Air Pollution**402**

Indoor Air Pollution 403

Sources and Effects of Indoor Air Pollution **403** Tobacco Smoke and Radon **404**

20 Global Climate Change 409

Introduction to Climate Change 409

The Causes of Global Climate Change410Pollutants that Cool the Atmosphere412Modeling the Future Climate413Unpredictable and Extreme Climate Change414

The Effects of Global Climate Change 415

Melting Ice and Rising Sea Levels **Case in Point** Impacts in Fragile Areas Changes in Precipitation Patterns Effects on Organisms Effects on Human Health Effects on Agriculture International Implications of Global Climate Change Links Among Global Climate Change, Ozone Depletion, and Acid Deposition

Dealing with Global Climate Change 422

Mitigation of Global Climate Change423Adaptation to Global Climate Change424International Efforts to Reduce Greenhouse GasEmissions424

21 Water Pollution 427

Types of Water Pollution 427 Sewage 428 Disease-Causing Agents 429 Sediment Pollution 431 Inorganic Plant and Algal Nutrients 432 Organic Compounds 432 Inorganic Chemicals 434 Radioactive Substances 435 Thermal Pollution 435

Water Quality Today 436

Water Pollution from Agriculture 437 Municipal Water Pollution 437 Industrial Wastes in Water 438 Case in Point Green Chemistry 438 Groundwater Pollution 439 Water Pollution in Other Countries 441

Improving Water Quality 442

Purification of Drinking Water442Municipal Sewage Treatment444Individual Septic Systems445Alternative Wastewater TreatmentSystemsSystems446

Laws Controlling Water Pollution 446

Safe Drinking Water Act 446 Clean Water Act 447 Laws that Protect Groundwater 448

22 Pest Management 450

What Is a Pesticide? 450

First-Generation and Second-GenerationPesticides**451**The Major Groups of Insecticides**452**The Major Kinds of Herbicides**452**

Benefits and Problems with Pesticides 452

Benefit: Disease Control453Benefit: Crop Protection453Problem: Evolution of Genetic Resistance454Problem: Imbalances in the Ecosystem455Problems: Persistence, Bioaccumulation,
and Biological Magnification455Problem: Mobility in the Environment456

Risks of Pesticides to Human Health 457

Short-Term Effects of Pesticides457Long-Term Effects of Pesticides457Pesticides as Endocrine Disrupters458

Alternatives to Pesticides 459

Using Cultivation Methods to Control Pests Biological Controls Pheromones and Hormones Reproductive Controls Genetic Controls **Case in Point** *BT*, Its Potential and Problems Quarantine The Systems Approach: Integrated Pest Management Irradiating Foods

Laws Controlling Pesticide Use 463

Food, Drug, and Cosmetics Act **464** Federal Insecticide, Fungicide, and Rodenticide Act **464** Food Quality Protection Act **464**

The Manufacture and Use of Banned Pesticides 465

Importation of Food Tainted with Banned Pesticides 465 Global Ban on Persistent Organic Pollutants 465

23 Solid and Hazardous Wastes 469

Solid Waste 469

Types of Solid Waste 470 Open Dumps 470 Sanitary Landfills 470 Incineration 472 Composting 474

Waste Prevention 475

Case in PointDrinking Water on College Campuses475Reducing the Amount of Waste: Source Reduction475

Reusing Products476Recycling Materials477Integrated Waste Management479

Hazardous Waste 480

Types of Hazardous Waste **481** Case in Point Hanford Nuclear Reservation **482** Management of Hazardous Waste **483**

24 Tomorrow's World 489

Living Sustainably 489

Sustainable Living: A Plan of Action 490


Recommendation 1: Eliminate Poverty and Stabilize the Human Population **491** Recommendation 2: Protect and Restore Earth's Resources **493** Recommendation 3: Provide Adequate Food for all People **495** Recommendation 4: Mitigate Climate Change **496** Recommendation 5: Design Sustainable Cities **497 Case in Point** Durban, South Africa **498**

Changing Personal Attitudes and Practices 499 The Role of Education 499

What Kind of World Do We Want? 500

APPENDICES 503 GLOSSARY 516 INDEX I-1

Introducing Environmental Science and Sustainability



Industrial production of chicken requires many inputs, including feed, heating and cooling, and often antibiotics and hormones to accelerate growth. It also generates waste streams that can lead to air and water pollution if not treated or managed.

One of the best ways to understand our complex relationship with the global environment is to use food as a lens. Culture, price, personal tastes, and availability contribute to food choices. However, we rarely think about how a particular meal comes to our plate, and how its production impacts the environment.

Consider a simple chicken sandwich. Commercial bread requires wheat from input-intensive farms including large amounts of land, irrigation water, fertilizers, pesticides, and diesel-fueled trucks and tractors. Agricultural land displaces native plants and animals, excess fertilizers and pesticides enter waterways, and diesel releases pollutants into the atmosphere. Harvested wheat is sent to a plant that grinds it into flour, requiring additional energy and producing a stream of organic waste material. Wheat is then shipped to a bakery, which adds sugar, yeast, corn syrup, vitamins and minerals, preservatives, oil, and other ingredients—each of which has also been processed and transported. The bread is then bagged and delivered to stores and restaurants, hundreds or thousands of miles from where the wheat was grown. Each step uses energy, adds packaging, and generates wastes.

Commercially raised chicken also impacts the environment, since chicken feed grain has to be grown, processed, and delivered to a poultry farm (**see photograph**). Raising, processing, cooking, packaging, and delivering chickens requires inputs and generates wastes. Chickens are often given antibiotics to make them grow faster, which can lead to antibioticresistant diseases.

More sustainable options include producing wheat, grain, and chicken with methods that minimize environmental impacts. Buying locally grown foods reduces energy associated with transportation. Alternative pest management reduces pesticides and antibiotics. Reusable packaging and food-waste composting reduce the need for landfills. But even these practices require land, water, energy, and other inputs. Humans developed agriculture over several thousand years, altering ecosystems, shifting waterways, and driving some plants and animals to extinction. Our agricultural practices contribute to climate change, which in turn forces us to adapt our food-production practices. Knowing how something as simple as a sandwich can have wide-ranging impacts on the environment is a great point from which to begin to understand how humans relate to our environment.

In Your Own Backyard...

Where and by whom is food grown near where you live? Look in your cupboards and refrigerator: Where and by whom are most of the foods you eat grown? How might switching to locally grown foods affect your diet and your food budget?

Human Impacts on the Environment

LEARNING OBJECTIVES

- Explain how human activities affect global systems.
- **Describe** the factors that characterize human development and how they impact environment and sustainability.

Earth is remarkably suited for life. Water, important both in the internal composition of organisms and as an external environmental factor affecting life, covers three-fourths of the planet. Earth's temperature is habitable—neither too hot, as on Mercury and Venus, nor too cold, as on Mars and the outer planets. We receive a moderate amount of sunlight—enough to power photosynthesis, which supports almost all the lifeforms that inhabit Earth. Our atmosphere bathes the planet in gases and provides essential oxygen and carbon dioxide that organisms require. On land, soil develops from rock and provides support and minerals for plants. Mountains that arise from geologic processes and then erode over vast spans of time affect weather patterns, provide minerals, and store reservoirs of fresh water as ice and snow that melt and flow to lowlands during the warmer months. Lakes and ponds, rivers and streams, wetlands, and groundwater reservoirs provide terrestrial organisms with fresh water.

Earth's abundant natural resources have provided the backdrop for a parade of living things to evolve. Life has existed on Earth for about 3.8 billion years. Although early Earth was inhospitable by modern standards, it provided the raw materials and energy needed for early life-forms to arise and adapt. Some of these early cells evolved over time into simple multicellular organisms—early plants, animals, and fungi. Today, several million species inhabit the planet. A representative sample of Earth's biological diversity includes intestinal bacteria, paramecia, poisonous mushrooms, leafhoppers, prickly pear cacti, seahorses, dogwoods, angelfish, daisies, mosquitoes, pitch pines, polar bears, spider monkeys, and roadrunners (Figure 1.1).

About 300,000 years ago—a mere blip in Earth's 4.5billion-year history—an evolutionary milestone began with the appearance of modern humans in Africa. Large brains and the ability to communicate made our species successful. Over time, our population grew; we expanded our range throughout the planet and increasingly impacted the environment with our presence and our technologies. These technologies have allowed many people in the world lives with access to welllit and air-conditioned buildings, effective medical treatment, high-speed transportation, and uninterrupted food supplies. This has been particularly true in North America, Western Europe, and Japan; increasingly, many urban residents in China, India, South America, and parts of Africa have similar access to wealth and material goods. Today, the human species is the most significant agent of environmental change on our planet. Our burgeoning population and increasing use of energy, materials, and land transform natural systems to meet our needs and desires. Our activities consume ever-increasing amounts of Earth's abundant but finite resources—rich topsoil, clean water, and breathable air. This alteration of natural systems eradicates many types of ecosystems and thousands upon thousands of unique species that inhabit them. Evidence continues to accumulate that human-induced climate change alters the natural environment in disruptive ways. Human activities are disrupting global systems.

This book introduces the major impacts that humans have on the environment. It considers ways to better manage those impacts, while emphasizing that each possible choice has the potential to cause additional impacts. Most important, it explains the value of minimizing human impact on our planet. Our lives and well-being, as well as those of future generations, depend on our ability to manage Earth's environmental resources effectively.

Increasing Human Numbers

Figure 1.2, a nighttime satellite photograph of North America, including the United States, Mexico, and Canada, depicts the home of about 484 million people. The tiny specks of light represent cities, with the great metropolitan areas, such as New York along the northeastern seacoast, ablaze with light.

The driver of all other environmental problems, the one that links all others, is the many people who live in the area shown in this picture. According to the United Nations, in 1950 only eight cities in the world had populations larger than 5 million, the largest being New York, with 12.3 million. By 2016 Tokyo, Japan had 17.8 million inhabitants, with 38.1 million inhabitants in the greater Tokyo metropolitan area. The combined population of the world's 10 largest urban agglomerations was over 200 million (see Table 9.1).



FIGURE 1.1 A male greater roadrunner carries a desert spiny lizard it has captured. Life abounds on Earth, and every organism is linked to many others, including humans. Photographed in New Mexico.



FIGURE 1.2 Satellite view of North America at night. This image shows most major cities and metropolitan areas in the United States, Mexico, and Canada.

system A set of components that interact and function as a whole.

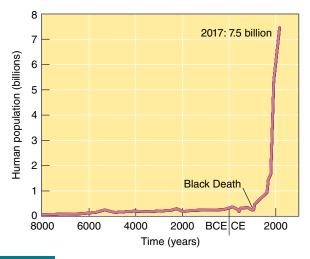


FIGURE 1.3 Human population growth. It took thousands of years for the human population to reach 1 billion (in 1800) but only 130 years to reach 2 billion (1930). It took only 30 years to reach 3 billion (1960), 15 years to reach 4 billion (1975), 12 years to reach 5 billion (1987), 12 years to reach 6 billion (1999), and 13 years to reach 7 billion (2011). (Population Reference Bureau)

In 2011, the human population as a whole passed a significant milestone: 7 billion individuals. Not only is this figure incomprehensibly large, but also our population grew this large in a brief span of time. In 1960, the human population was only 3 billion (**Figure 1.3**). By 1975, there were 4 billion people, and by 1999, there were 6 billion. The 7.5 billion people who currently inhabit our planet consume great quantities of food and water, use a great deal of energy and raw materials, and produce much waste.

Despite family planning efforts in many countries, population growth rates do not change quickly. Several billion people will be added to the world in the twenty-first century, so even if we remain concerned about the impacts of a growing population and even if our solutions are effective, the coming decades may be clouded with tragedies. The conditions of life for many people may worsen considerably.

On a global level, nearly one of every two people live in extreme **poverty** (**Figure 1.4**). One measure of poverty is having a per capita income of less than \$2.50 per day, expressed in U.S. dollars adjusted for purchasing power. Approximately 3 billion people—about 40% of the total world population—currently live at this level of poverty. Poverty is associated with low life expectancy, high infant mortality, illiteracy, and inadequate access to health services, safe water, and balanced nutrition. According to the UN Food and Agricultural Organization, at least 1 billion people (many of them children) lack access to the food needed for healthy, productive lives.

Most demographers (people who study human populations) expect the world population to stabilize before the end of the current century. Worldwide, fertility rates have decreased to a current average of about three children per family, and this average is projected to continue to decline in

poverty A condition in which people cannot meet their basic needs for adequate food, clothing, shelter, education, or health.




FIGURE 1.4 Slum in Mumbai, India. Many of the world's people live in extreme poverty. One trend associated with poverty is the increasing movement of poor people from rural to urban areas. As a result, the number of poor people living in or around the fringes of cities is mushrooming.

coming decades. Expert projections for world population at the end of the twenty-first century range from about 9.3 billion to 10.5 billion, depending largely on how fast the fertility rate decreases (see Figures 8.2 and 8.3).

No one knows whether Earth can support so many people indefinitely. Among the tasks we must accomplish is feeding a world population considerably larger than the present one without undermining the natural resources that support us. Our ability to achieve this goal will determine the quality of life for our children and grandchildren.

Development, Environment, and Sustainability

Until recently, demographers differentiated countries as highly developed, moderately developed, and less developed. The United States, Canada, Japan, and most of Europe, which represent 18% of the world's population but about 50% of global

economic activity, are highly developed countries. Development in this context is based mainly on total wealth of the country. The world's poorest countries, including Bangladesh, Kenya, and Nicaragua, are considered less developed countries (LDCs). Cheap, unskilled labor is abundant in LDCs, but capital for investment is scarce. Most LDC economies are agriculturally based, often for only one or a few crops. As a result, crop failure or a lower world market value for that crop is catastrophic to the economy. Hunger, disease, and illiteracy are common in LDCs.

However, recent decades have seen substantial increases in wealth for many urban residents in previously less developed countries, including China, India, Brazil, and Mexico. These countries have substantial income disparities, meaning that other urban residents and most of the rural inhabitants of those remain poor, and lack access to transportation, electricity, fresh water, and modern medical technology. Consequently, using the total wealth or income of a country may not usefully describe the well-being of people in that country. More appropriate measures can include the percentage of residents who make more than \$2.50 per day, have access to fresh water and electricity, or have access to education.

Review

- 1. What is one example of a global system?
- 2. How do the total wealth of a country and income disparity relate to sustainability?

Population, Resources, and the Environment

LEARNING OBJECTIVES

- **Differentiate** between renewable and nonrenewable resources.
- Explain the impact of population and affluence on consumption.
- Define ecological footprint.
- Describe the three most important factors that determine human impact on the environment.

The relationships among population growth, use of natural resources, and environmental degradation are complex. We

highly developed countries Countries with complex industrial bases, low rates of population growth, and high per capita incomes. less developed countries (LDCs) Developing countries with a low level of industrialization, a high fertility rate, a high infant mortality rate, and a low per capita income (relative to highly developed countries).







FIGURE 1.5 Consumption of natural resources.

address the details of resource management and environmental problems in this and later chapters, but for now, let us consider two useful generalizations: (1) The resources essential to each individual's survival are small, but a rapidly increasing population tends to overwhelm and deplete local soils, forests, and other natural resources (Figure 1.5a). (2) In highly developed countries, individual resource demands are large, far above what is needed for survival. Consumption by people in affluent nations can exhaust resources and degrade the environment on a global scale (Figure 1.5b).

Types of Resources

When examining the effects of humans on the environment, it is important to distinguish between two types of natural resources: nonrenewable and renewable (Figure 1.6). Nonrenewable resources, which include minerals (such as aluminum, copper, and uranium) and fossil fuels (coal, oil, and natural gas), are present in limited supplies and are depleted by use. Natural processes do not replenish nonrenewable resources within a reasonable period on the human time scale. Fossil fuels, for example, took millions of years to form.

In addition to a nation's population, several other factors affect how nonrenewable resources are used, including how efficiently the resource is extracted and processed as well as how

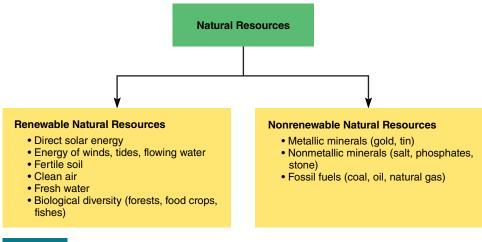


FIGURE 1.6 Natural resources. Nonrenewable resources are replaced on a geologic time scale, and their supply diminishes with use. Renewable resources can be (but are not always) replaced on a fairly short time scale; as will be explained in later chapters, most renewable resources are derived from the sun's energy.

much of it is required or consumed by different groups. People in the United States, Canada, and other highly developed nations tend to consume most of the world's nonrenewable resources. Nonetheless, Earth has a finite supply of nonrenewable resources that sooner or later will be exhausted. In time, technological advances may provide substitutes for some nonrenewable resources. Slowing the rate of population growth and consumption will buy time to develop such alternatives.

Some examples of **renewable resources** are trees, fishes, fertile agricultural soil, and fresh water. Nature replaces these resources fairly rapidly (on a scale of days to centuries), and they can be used indefinitely as long as they are not overexploited in the short term. In developing countries, forests, fisheries, and agricultural land are particularly important renewable resources because they provide food. Indeed, many people in developing countries are subsistence farmers who harvest just enough food so that they and their families can survive.

Rapid population growth can cause the overexploitation of renewable resources. For example, large numbers of poor people must grow crops on land inappropriate for farming, such as on mountain slopes or in tropical rain forests. Although this practice may provide a short-term solution to the need for food, it does not work in the long term: When these lands are cleared for farming, their agricultural productivity declines rapidly, and severe environmental deterioration occurs. Renewable resources are usually only *potentially* renewable. They must be used in a *sustainable* way—in a manner that gives them time to replace or replenish themselves.

The effects of population growth on natural resources are particularly critical in developing countries. The economic growth of developing countries is often tied to the exploitation of their natural resources, usually for export to highly developed countries. Developing countries are faced with the difficult choice of exploiting natural resources to provide for their expanding populations in the short term (to pay for food or to cover debts) or conserving those resources for future generations.

It is instructive to note that the economic growth and development of the United States, Canada, and other highly developed nations came about through the exploitation and, in some cases, the destruction of resources. Continued economic growth in highly developed countries now relies significantly on the importation of these resources from less developed countries. One of the reasons economic growth in highly developed countries has been possible is the uneven distribution of both renewable and nonrenewable resources around the world. Many very poor countries—Ethiopia, for example—have only limited fossil-fuel resources.

Resource Consumption

Consumption is the human use of materials and energy. Consumption, which is both an economic and a social act, provides the consumer with a sense of identity as well as status among peers. Advertisers promote consumption as a way to achieve happiness. Western culture encourages spending and consumption well beyond that which is necessary for survival.

In general, people in highly developed countries are extravagant consumers; their use of resources is greatly out of proportion to their numbers. A single child born in a highly developed country may have a greater impact on the environment and on resource depletion than 12 or more children born in a developing country. Many natural resources are used to provide automobiles, air conditioners, disposable diapers, cell phones, computers, clothes, athletic shoes, furniture, boats, and other comforts of life in highly developed countries. Yet such consumer goods represent a small fraction of the total materials and energy required to produce and distribute them. According to the Worldwatch Institute, a private research institution in Washington, D.C., Americans collectively consume almost 10 billion tons of materials every year. The disproportionately large consumption of resources by highly developed countries affects natural resources and the environment as much as or more than the population explosion in the developing world.

Unsustainable Consumption Consumption in a country is unsustainable when the level of demand on its resource base damages the environment or depletes resources

to such an extent that future generations will have lower qualities of life. In comparing human impact on the environment in developing and highly developed countries, we see that unsustainable consumption can occur in two ways. First, environmental quality and resource depletion can result from too many people, even if those people consume few resources per person. This is the current situation in many developing nations.

In highly developed countries, unsustainable consumption results when individuals consume substantially more resources than necessary for survival. Both types of unsustainable consumption have the same effect—pollution, environmental degradation, and resource depletion. Many affluent, highly developed countries, including the United States, Canada, Japan, and most of Europe, consume unsustainably: *Highly developed countries represent less than* 20% of the world's population, yet they consume significantly more than half of its resources.

According to the Worldwatch Institute, highly developed countries account for the lion's share of total resources consumed:

- 86% of aluminum used
- 76% of timber harvested
- 68% of energy produced
- 61% of meat eaten
- 42% of the fresh water consumed

These nations also generate 75% of the world's pollution and waste.

Ecological Footprint

Environmental scientists **Mathis Wackernagel** and **William Rees** developed the concept of ecological footprint to help people visualize what they use from the environment. Each person has an **ecological footprint**, an amount of productive land, fresh water, and ocean required on a continuous basis to supply that person with food, wood, energy, water, housing, clothing, transportation, and waste disposal. The *Living Planet Report 2016*, produced by scientists at the Global Footprint Network, World Wildlife Fund, and Zoological Society of London, estimates that since about 1975, the human population has been consuming more of the productive land, water, and other resources than Earth can support (**Figure 1.7**). In 2012, annual consumption was about 50% more than Earth produces. This is an unsustainable consumption rate.

The *Living Planet Report* estimates that Earth has about 11.4 billion hectares (28.2 billion acres) of productive land and water. If we divide this area by the global human population, we see that each person is allotted about 1.5 hectares (3.7 acres). However, the average global ecological footprint is currently about 2.7 hectares (6.7 acres) per person, which means we humans have an *ecological overshoot*. We can see the short-term results around us—forest destruction, degradation of croplands, loss of biological diversity, declining ocean fisheries, local water shortages, and increasing pollution. The long-term outlook, if we do not seriously address our con-

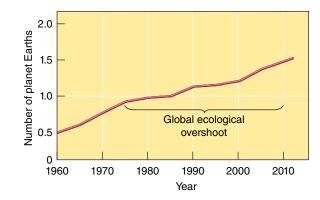


FIGURE 1.7 Global ecological overshoot. Earth's ecological footprint has been increasing over time. By 2010, humans were using the equivalent of 1.5 Earths, a situation that is not sustainable. (Data from World Wildlife Fund, *Living Planet Report 2016*)

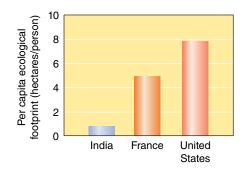
sumption of natural resources, is potentially disastrous. Either per-person consumption will drop, population will decrease, or both.

In the developing nation of India, the per capita ecological footprint is 0.8 hectare (2.0 acres); India is the world's second-largest country in terms of population, so even though its per capita footprint is low, the country's footprint is high: 986.3 million hectares (**Figure 1.8**). In France, the per capita ecological footprint is 4.9 hectares (12.1 acres); although its per capita footprint is high, France's footprint as a country is 298.1 million hectares, which is lower than India's, because its population is much smaller. In the United States, the world's third-largest country, the per capita ecological footprint is 7.9 hectares (19.5 acres); the U.S. footprint as a country is 2457 million hectares! If all people in the world had the same lifestyle and level of consumption as the average North American, and assuming no changes in technology, we would need about four additional planets the size of Earth.

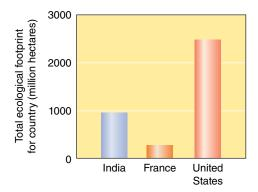
As developing countries increase their economic growth and improve their standard of living, more and more people in those nations purchase consumer goods. More new cars are now sold annually in Asia than in North America and Western Europe combined. These new consumers may not consume at the high level of the average consumer in a highly developed country, but their consumption has increasingly adverse effects on the environment. For example, air pollution caused by automotive traffic in urban centers in developing countries is terrible and getting worse every year. Millions of dollars are lost because of air pollution–related health problems in these cities. One of society's challenges is to provide new consumers in developing countries (as well as ourselves) with less polluting, less consuming forms of transportation.

The IPAT Model

Generally, when people turn on the tap to brush their teeth in the morning they do not think about where the water comes from or about the environmental consequences of removing it from a river or the ground. Similarly, most North Americans do not think about where the energy comes from when they



(a) The average ecological footprint of a person living in India, France, or the United States. For example, each Indian requires .8 hectare (2.0 acres) of productive land and ocean to meet his or her resource requirements.



(b) The total ecological footprint for the countries of India, France, and the United States. Note that India, although having a low per capita ecological footprint, has a significantly higher ecological footprint as a country because of its large population. If everyone in the world had the same level of consumption as the average American, it would take the resources and area of five Earths.

FIGURE 1.8 Ecological footprints. (Data from World Wildlife Fund, *Living Planet Report 2016*)

Question

The population of India in 2010 was about 1.2 billion, and that of the United States, about 310 million. Use this and the data in Figure 1.8a to confirm the values in Figure 1.8b. (Note that your calculation may disagree slightly due to rounding).

flip on a light switch or start a car. We generally don't think about the environmental impacts that each of our actions will have in terms of renewable and nonrenewable resource consumption and waste generation.

While these environmental impacts are difficult to assess, we can estimate them using the three factors most important in determining environmental impact (I):

- **1.** The number of people (*P*)
- **2.** Affluence, which is a measure of the consumption or amount of resources used per person (*A*)
- 3. The environmental effects (resources needed and wastes produced) of the technologies used to obtain and consume the resources (T)

These factors are related in this way:

$$I = P \times A \times T$$

In science, a **model** is a formal statement that describes the behavior of a system. The *IPAT* model, which biologist **Paul Ehrlich** and physicist **John Holdren** first proposed in the 1970s, shows the mathematical relationship between environmental impacts and the forces driving them.

For example, to determine the environmental impact of emissions of the greenhouse gas CO_2 from motor vehicles, multiply the population times the number of cars per person (affluence/consumption per person) times the average car's annual CO_2 emissions per year (technological impact). This model demonstrates that although increasing motor vehicle efficiency and developing cleaner technologies will reduce pollution and environmental degradation, a larger reduction will result if population and per capita consumption are also controlled.

The *IPAT* equation, though useful, must be interpreted with care, in part because we often do not understand all the environmental impacts of a particular technology on complex environmental systems. Motor vehicles are linked not only to global warming from CO_2 emissions but also to local air pollution (tailpipe exhaust), water pollution (improper disposal of motor oil and antifreeze), and solid waste (disposal of nonrecyclable automobile parts in sanitary landfills). There are currently more than one billion motor vehicles on the planet, and the number is rising rapidly.

The three factors in the *IPAT* equation are always changing in relation to one another. Consumption of a particular resource may increase, but technological advances may decrease the environmental impact of the increased consumption. For example, there are more television and computer screens in the average household than there were 20 years ago (increased affluence) and more households (increased population). However, current computers have flat screens that require fewer materials to produce and less energy to operate than did old, tube-based screens. Consumer trends and choices affect environmental impact.

Similarly, the average fuel economy of new cars and light trucks (sport-utility vehicles, vans, and pickup trucks) in the United States declined from 22.1 miles per gallon in 1988 to 20.4 miles per gallon in the early 2000s, in part because of the popularity of sport-utility vehicles (SUVs). In addition to being less fuel efficient than cars, SUVs emit more emissions per vehicle mile. More recently, hybrids have helped to increase the average fuel economy, which in 2015 was 24.8 miles per gallon (**Figure 1.9**). Such trends and uncertainties make the *IPAT* equation of limited usefulness for long-term predictions.

The *IPAT* equation is valuable because it helps identify what we do not know or understand about consumption and its environmental impact. The National Research Council of the U.S. National Academy of Sciences¹ has identified research areas we must address, including the following: Which kinds of consumption have the greatest destructive impact on the environment? Which groups in society are responsible for the greatest

model A representation of a system; describes the system as it exists and predicts how changes in one part of the system will affect the rest of the system.

¹ The National Research Council is a private, nonprofit society of distinguished scholars. It was organized by the National Academy of Sciences to advise the U.S. government on complex issues in science and technology.

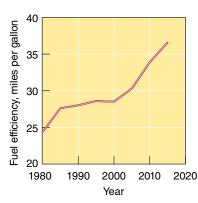


FIGURE 1.9 Average fuel efficiency of U.S. passenger cars, 1980–2015. Policies to improve vehicle fuel efficiency have been highly effective. From 1980 to 2015, average fuel efficiency of passenger cars in the United States increased by 50%.

environmental disruption? How can we alter the activities of these environmentally disruptive groups? It will take years to address such questions, but the answers should help decision makers in government and business formulate policies to alter consumption patterns in an environmentally responsible way. Our ultimate goal should be to reduce consumption so that our current practices do not compromise the ability of future generations to use and enjoy the riches of our planet.

Review

- 1. How do renewable resources differ from nonrenewable resources?
- **2.** How are human population growth and affluence related to natural resource depletion?
- 3. What is an ecological footprint?
- 4. What does the *IPAT* model demonstrate?

Sustainability

LEARNING OBJECTIVES

- Define sustainability.
- **Relate** Garrett Hardin's description of the tragedy of the commons in medieval Europe to common-pool resources today.
- Briefly describe sustainable development.

One of the most important concepts in this text is **sustainability**. A sustainable world is one in which humans can have economic development and fair allocation of resources without the environment going into a decline from the stresses imposed by human society on the natural systems (such as fertile soil,

sustainability The ability to meet current human economic and social needs without compromising the ability of the environment to support future generations.

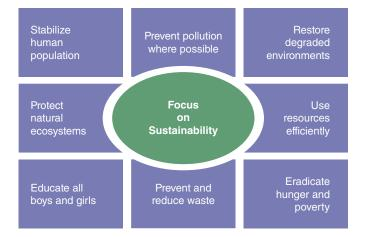


FIGURE 1.10 Sustainability. Sustainability requires a long-term perspective to protect human welfare and natural resource assets, such as the efforts shown here.

water, and air) that maintain life. When the environment is used sustainably, humanity's present needs are met without endangering the welfare of future generations (Figure 1.10). Environmental sustainability applies at many levels, including individual, community, regional, national, and global levels.

- Our actions can affect the health and well-being of natural *ecosystems*, including all living things.
- Earth's resources are not present in infinite supply; our access is constrained by ecological limits on how rapidly renewable resources such as fresh water regenerate for future needs.
- The products we consume can impose costs to the environment and to society beyond those captured in the price we pay for those products.
- Sustainability requires a concerted and coordinated effort of people on a global scale.

Many experts in environmental problems think human society is not operating sustainably because of the following human behaviors:

- We extract nonrenewable resources such as fossil fuels as if they were present in unlimited supplies.
- We consume renewable resources such as fresh water and forests faster than natural systems can replenish them (Figure 1.11).
- We pollute the environment with toxins as if the capacity of the environment to absorb them is limitless.
- A small fraction of the human population dominates a large percentage of Earth's resources.
- Our numbers continue to grow despite Earth's finite ability to feed us, sustain us, and absorb our wastes.

Left unchecked, these activities could threaten Earth's life-support systems to such a degree that recovery is impossible. If major resources like agricultural land, fisheries, and fresh water are exhausted to the point that they cannot recover quickly, substantial human suffering would result. Thus managing these resources sustainably means more than protecting the environment: Sustainability promotes human well-being.



FIGURE 1.11 A logger cuts down the last standing tree on a clear-cut forest slope. Logging destroys the habitat for forest organisms and increases the rate of soil erosion on steep slopes. Photographed in Canada.

At first glance, the issues may seem simple. Why do we not just reduce consumption, improve technology, and limit population growth? The answer is that various interacting ecological, societal, and economic factors complicate the solutions. Our inadequate understanding of how the environment works and how human choices affect the environment is a major reason that problems of sustainability are difficult to resolve. The effects of many interactions between the environment and humans are unknown or difficult to predict, and we generally do not know if we should take corrective actions before our understanding is more complete.

Sustainability and the Tragedy of the Commons

Garrett Hardin (1915–2003) was a professor of human ecology at the University of California–Santa Barbara who wrote about human environmental dilemmas. In 1968, he published his classic essay, "The Tragedy of the Commons," in the journal *Science*. He contended that our inability to solve many environmental problems is the result of a struggle between short-term individual welfare and long-term environmental sustainability and societal welfare.

Hardin used the commons to illustrate this struggle. In medieval Europe, the inhabitants of a village shared pastureland, called the commons, and each herder could bring animals onto the commons to graze. If the villagers did not cooperatively manage the commons, each might want to bring more animals onto it. If every herder in the village brought as many animals onto the commons as possible, the plants would be killed from overgrazing, and the entire village would suffer. Thus, an unmanaged commons would inevitably be destroyed by the people who depended on it.

Hardin argued that one of the outcomes of the eventual destruction of the commons would be private ownership of land, because when each individual owned a parcel of land, it was in that individual's best interest to protect the land from overgrazing. A second outcome Hardin considered was government ownership and management of such resources, because the government had the authority to impose rules on users of the resource and thereby protect it. Hardin's essay has stimulated a great deal of research in the decades since it was published. In general, scholars agree that degradation of the self-governing commons—now called **common-pool resources**—typically is not a problem in closely knit communities. Indeed, sociologist **Bill Freudenberg** has pointed out that medieval commons were successfully managed but became degraded after they were privatized. Economist **Elinor Ostrum** demonstrated that common pool resources can be sustainably managed by communities with shared interests, strong local governance, and community-enforced accountability.

As one goes from local to regional to global common-pool resources, the challenges of sustainably managing resources become more complex. In today's world, Hardin's parable has particular relevance at the global level. These modern-day commons are experiencing increasing environmental stress (see, for example, the discussion of climate change in Chapter 20). No individual, jurisdiction, or country owns common-pool resources, and they are susceptible to overuse. Although exploitation may benefit only a few, everyone on Earth must pay for the environmental cost of exploitation.

The world needs effective legal and economic policies to prevent the short-term degradation of common-pool resources and ensure their long-term well-being. We have no quick fixes because solutions to global environmental problems are not as simple or short term as are solutions to some local problems. Most environmental ills are inextricably linked to other persistent problems such as poverty, overpopulation, and social injustice—problems beyond the capacity of a single nation to resolve. The large number of participants who must organize, agree on limits, and enforce rules complicates the creation of global treaties to manage common-pool resources. Cultural and economic differences among participants make finding solutions even more challenging.

Sustainability works best when individuals, governments, and non-governmental organizations (including not-for-profit groups and corporations) collaborate in effective **stewardship**, or shared responsibility for the care of our planet. Cooperation and commitment at the international level are essential if we are to alleviate poverty, stabilize the human population, and preserve our environment and its resources for future generations.

Global Plans for Sustainable Development

In 1987, the World Commission on Environment and Development released a groundbreaking report, *Our Common Future* (see Chapter 24). A few years later, in 1992, representatives from most of the world's countries met in Rio de Janeiro, Brazil, for the *UN Conference on Environment and Development*. Countries attending the conference examined environmental problems that are international in scope: pollution and deterioration of the planet's atmosphere and oceans, a decline in the number and kinds of organisms, and destruction of forests.

common-pool resources Those parts of our environment available to everyone but for which no single individual has responsibility—the atmosphere and climate, fresh water, forests, wildlife, and ocean fisheries.

stewardship Shared responsibility for the sustainable care of our planet.